

INSTRUCTIONS

Find a 32oz mason jar or some sort of can!

2 Talk to your child about creating a savings goal. Is there something they want/need? Research the cost!

Print out your savings tracker on paper or a 4"X6" label. Tape or stick the tracker to the jar!

Help your children with the math. Divide the number of fish(150) by the total amount of your child's savings goal. Fill how much each fish is worth.

5

5


Your child will color in a fish every time they put in a fish worth of money. When all the fish are filled in, your child has reached their goal.


You should encourage your children to deposit their extra funds into a savings account at their financial institution.

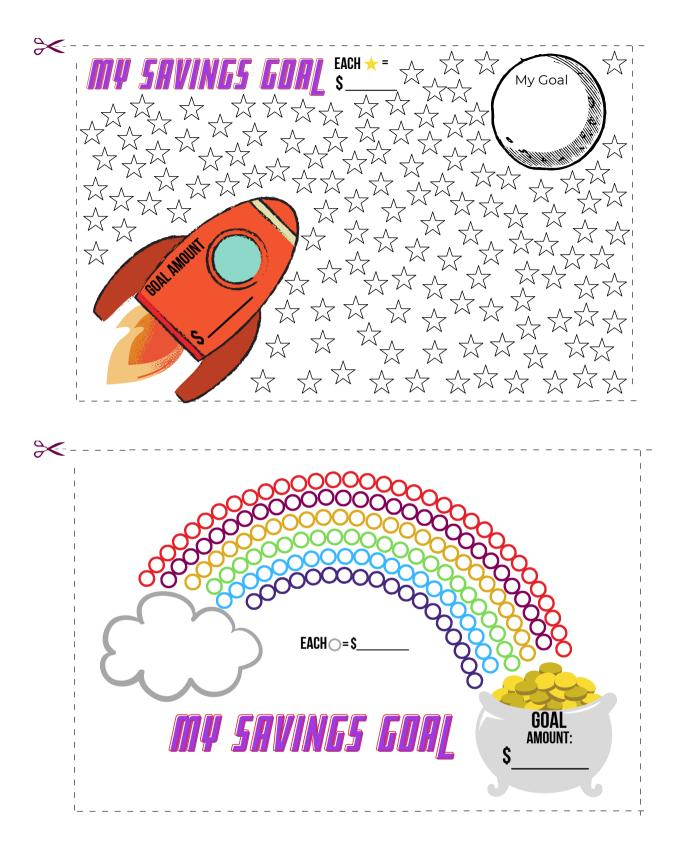
Once you they reach one goal, work with them to set another and start all over again!

Follow the same process for the other trackers provided!

IRFCU







IRFCU